







CIPFA Actuarial Summit 2014

Actuarial Session 2: Assumptions and Risks

graeme.muir@barnett-waddingham.co.uk



Agenda

Why do we need an actuary?

How do we do valuations?

Why don't we all take the same route?

Key risks going forward









Why do we need an actuary?



O 🔞 🛈

Costing the pension promise

Employer makes benefit promise when employment commences

Cost of benefit promise not known in advance

Need to assess the cost of the promise made

Two stage process

- · Estimate the future pension liabilities
- · Place a value of them

More than one valuation possible!









How do we do valuations?



Purpose of valuations

Approach depends on question being asked

· Many questions!

Ongoing triennial funding valuation

 How much do employers need to pay in future to have enough assets to pay benefits?

Annual accounting valuations (IAS19/FRS17)

- Help accountants compare
- If we were a plc how much would we need to borrow to finance liabilities?

Cessation valuations

- · Have we enough assets to meet liabilities?
- How much risk do we leave on the table?
- · Different approaches depending on employer situation

Triennial Funding Valuation

Set out in LGPS Regulations

 to certify levels of employer contributions to secure the solvency of the Fund

Also have to look at Funding Strategy Statement

- · As determined by administering authority
- With some actuarial help!

Actuary to "have regard to desirability of maintaining as nearly constant a contribution rate as possible"

- Function of Funding Model / investment strategy
- Spreading and stepping

Different approaches possible for different employer types

- Statutory/non statutory bodies
- · Open or closed admission agreements

Barnett Waddingham

Annual Accounting Valuations

FRS17 or IAS19

· Essentially the same

Key objective is consistency of measurement

· Help accountants compare

Some hard (ish) coding of assumptions

· Discount rate

Inconsistent asset and liability valuations

- · Lots of volatility
- · Some counter intuitive results sometimes

How do we do it?

Step 1

 Projection of all possible benefit payments for each member

Barnett Waddingham

How do we do it?

Step 1

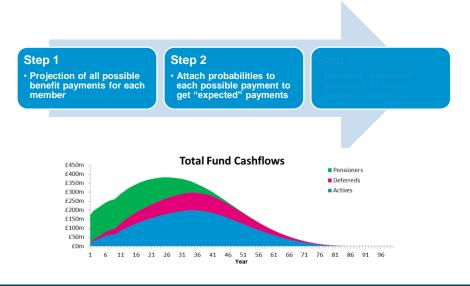
9

 Projection of all possible benefit payments for each member

Step 2

 Attach probabilities to each possible payment to get "expected" payments

How do we do it?

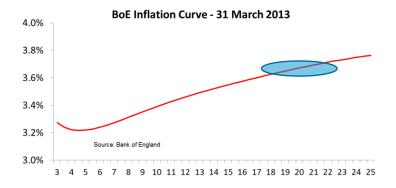


Barnett Waddingham

What affects cashflow projection?



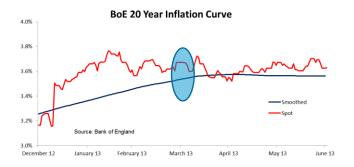
Assumptions – Inflation RPI



Barnett Waddingham

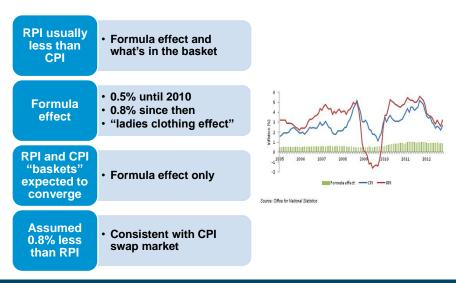
•

Assumptions – Inflation RPI



Spot inflation number was 3.60% and the smoothed number was 3.54%

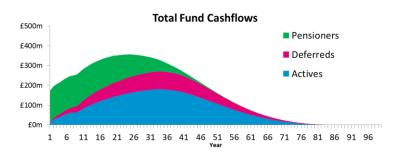
Assumptions – Inflation (CPI)



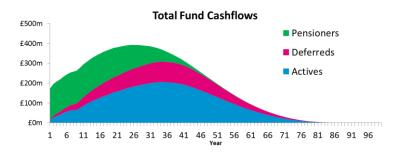
Barnett Waddingham

15

Actuary A

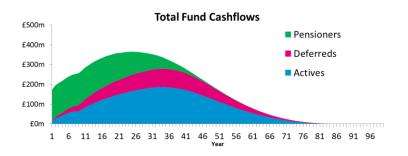


Actuary B



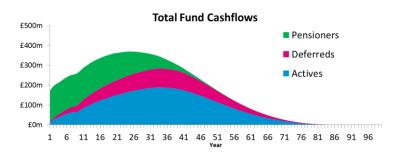
Barnett Waddingham

Actuary H



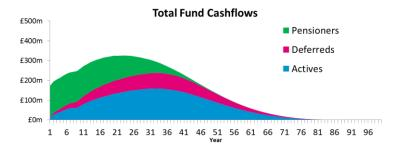
17

Actuary M

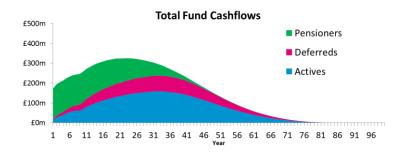


19 Barnett Waddingham

Actuary G



Actuary G

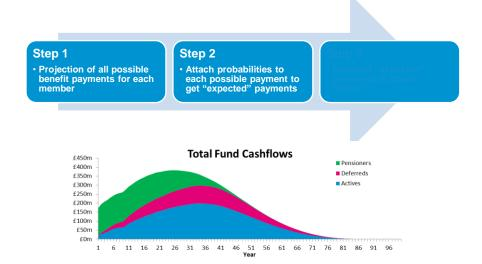


Total Cashflows in the range £14.5bn to £17bn
Or about £16bn to £17bn if we exclude actuary G
Assets of £4bn

_

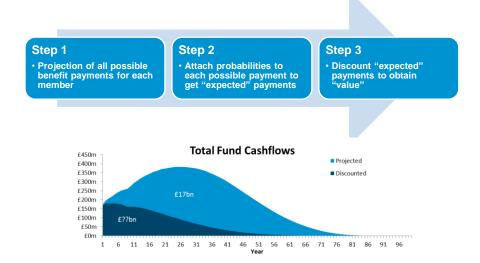
Barnett Waddingham

How do we do it?



21

How do we do it?



Barnett Waddingham

Discount Rates

First half of 20th century – book value approach

- · Assets at book value
- Discount rate = income yield on book cost

Second half of 20th century – discounted income approach

- Long term assumptions
- · Assets at discounted income value

Both approaches essentially long term

- · Focus on stability of valuation
- · But not "marked to market"

Move to market related approach in last 10 - 15 years

- · More for accounting reasons
- But has also influenced approach to funding

23

Discount Rates

Choice of discount rate depends on the question being asked

Funding valuation

 What contributions are required to build up a fund of assets to meet pension liabilities for a given investment strategy?

Accounting valuation

 How much would a corporate body need to borrow to finance their pension liabilities?

Cessation valuation

· How much cash would we need to buy gilts to fund liabilities?

25

Barnett Waddingham

Discount Rates

Accounting valuation

· Corporate bond yields / cost of borrowing

Minimum risk cessation

Gilt yields

Ongoing funding valuation

• Expected future investment returns from actual (or notional) investment strategy

Gilts and bonds - easy....

Redemption yields

Equities – less easy....

- Gilt plus model
- Economic model

Property/alternatives - keep it simple

· Somewhere between equities and gilts

Discount Rates / Equity Returns

Gilt Plus models

"Risk based" approach based on alleged tPR approach

Doesn't apply to LGPS

Value liabilities on minimum risk gilts basis

- · Increase risk factor via fixed risk premium
- · Discount rate then gilts plus something
- · "Something" depends on asset strategy and employer covenant

But liability values then behave like gilts

- · Potential for lots of volatility
- · Equities and gilts not well correlated especially in short term

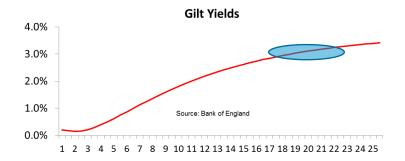
Problems with quantitative easing

- · BoE making pensions "more expensive"
- · Gilt yields 2% less than they might have been?
- · Gilts yielding less than equities

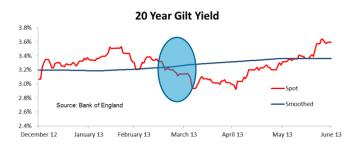
27

Barnett Waddingham

Gilt Yields at 31 March 2013



Gilt Yields at 31 March 2013



Spot yield was 3.1% and the smoothed number was 3.3%

29

Barnett Waddingham

Discount Rates / Equity Returns

Economic model

· Top down rather than bottom up

Assumes equity returns function of

- · Dividend income plus
- Economic/shareholder value/dividend growth

Possible of course to then express as a "dynamic" risk premium

- · Varies with market conditions
- Essentially saying expected relative returns change with market conditions

Summary

Similar cashflow projections

- Inflation assumption depends on indices used and CPI adjustment
- · Similar mortality tables but should be Fund specific anyway

Discount rates

- More variation
- Differing gilt plus risk premiums reflecting different asset strategies / risk budgets / funding models ?

As at 31 March 2013

- Economic model producing higher (but still prudent) discount rates
- Not heroic but also not self harming or "recklessly prudent"

31

Barnett Waddingham

Summary

As at 31 December 2013

- Economic model discount rates stable
- Gilt yields up 0.5%

Some 2013 valuation contribution rates too high?

- Increase in gilt yields may have been factored in
- Different assumptions maybe used for setting contributions to calculating funding levels
- · Some actuarial judgement is still allowed

Conclusions

Need to assess all assumptions as a package

- · It's not all about the discount rate
- Overall funding strategy is the key issue
- · Alternative routes are available

Understand how contribution rates are set

· Underlying assumptions may be different to published discount rate

Discount rates only determine the timing of contributions

· Liabilities (cashflows) don't depend on discount rates

Low / high discount rate

· More / less now - possibly less / more later

As always

- · Balance of prudence and affordability
- · No correct contribution rate or funding level

33

Barnett Waddingham

Key risks going forward

Liability/cashflow risks

- Inflation higher than anticipated
- · Longevity improves faster than expected

Inflation 0.5% higher and life expectancy 1 year longer

Cashflows increase by 20%

Investment risks

- Investment returns less than hoped for
- 1% less means costs 20% more

Actuarial model risks

- Slavishly following output from flawed marked to market models
- Not enough sensible actuarial judgement!

